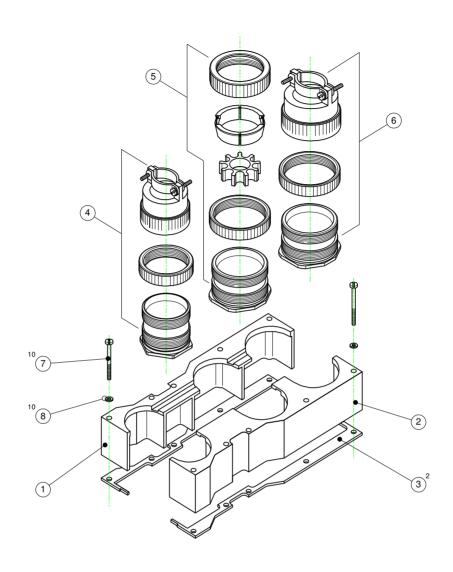
# **CUSTOMER DRAWING**

REV: DATE: Aug 21, 2008

REV PER ECO 17-004602 / 4-6-17 CT / EH



2008 Tyco Electronics. All rights reserved.



DATE:

NOV 06

## Raychem

Wire and Harnessing Products 300 Constitution Drive Menlo Park, CA 94025, USA

LINESS OTHERWISE SPECIFIED DIMENSIONS ARE IN MILLIMETERS. INCH DIMENSIONS ARE SHOWN IN BRACKETS DRAWN:

Tyco Electronics reserves the right to amend this drawing at any time. Users should evaluate the suitability of the product for their application. CAGE CODE: DCR#

ARINC 600 CONNECTOR - SIZE 2 -SHELL CAVITIES A, B AND C PLAIN/CABLE CLAMPING NUTS DOCUMENT NO.

**HEXASHIELD ADAPTOR FOR** 

FILE:

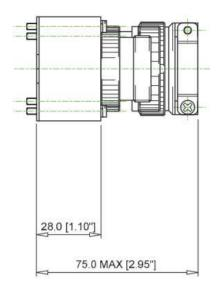
HEXA6-AY-00-02-AY-102

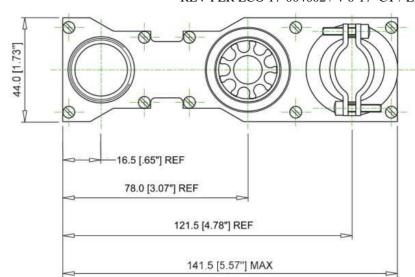
SCALE: SHEET: 1 OF 3 87008/A6-02-102 NONE

# **CUSTOMER DRAWING**

REV: DATE: Aug 21, 2008

REV PER ECO 17-004602 / 4-6-17 CT / EH





END VIEW WITH ITEM 4 CABLE CLAMP DELETED FOR CLARITY

### KIT DESCRIPTION

ITEM	QTY	DESCRIPTION	MATERIAL
1	1	LEFT SIDE SUPPORT	ALUMINIUM ALLOY
2	1	RIGHT SIDE SUPPORT	ALUMINIUM ALLOY
3	2	RETENTION BAR	ALUMINIUM ALLOY
4	1	BODY ASSEMBLY – A7	
		BODY – A7	ALUMINIUM ALLOY
		HOLDING NUT – A7	ALUMINIUM ALLOY
		CABLE CLAMP ADAPTOR – O/NO 18	ALUMINIUM ALLOY
5	1	BODY ASSEMBLY - A9	
		BODY – A9	ALUMINIUM ALLOY
		HOLDING NUT – A9	ALUMINIUM ALLOY
		STAR – A9	ALUMINIUM ALLOY
		CONIC RING – A9	ALUMINIUM ALLOY
		BACK NUT – A	ALUMINIUM ALLOY
6	1	BODY ASSEMBLY - A9	
		BODY – A9	ALUMINIUM ALLOY
	•	HOLDING NUT – A9	ALUMINIUM ALLOY
		CABLE CLAMP ADAPTOR - O/NO 20	ALUMINIUM ALLOY
7	10	PAN HEAD SCREW - 4-40 UNC x 1.25" LONG	STAINLESS STEEL - PASSIVATED
8	10	SPRING WASHER	STAINLESS STEEL - PASSIVATED

### **PART NUMBERING**

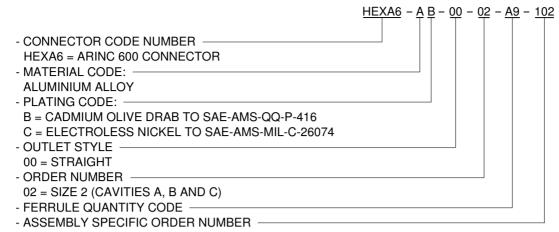
↑ 2008 Tyco Electronics. All rights reserved.

<b>Т</b> усо	Electronic	Raychem Wire and Harnes 300 Constitution Drive Menlo Park, CA 9402	HEXASHIELD ADAPTOR FOR ARINC 600 CONNECTOR – SIZE 2 – SHELL CAVITIES A, B AND C PLAIN/CABLE CLAMPING NUTS			
UNLESS OTHERWIS DIMENSIONS ARE IN INCH DIMENSIONS A BRACKETS	MILLIMETERS.	Tyco Electronics reserves the right to amend this drawing at any time. Users should evaluate the suitability of the product for their application.		DOCUMENT NO. <b>HEXA6-AY-00-02-AY-102</b>		
DRAWN: IRT	DATE: NOV 06	CAGE CODE: 06090	DCR# ECO-08-019355	FILE: 87008/A6-02-102	SCALE: NONE	SHEET: 2 OF 3

# **CUSTOMER DRAWING**

REV: DATE: Aug 21, 2008

REV PER ECO 17-004602 / 4-6-17 CT / EH



### **APPLICATION**

- This adaptor assembly is designed to be mounted on the following connectors:

ARINC 600 Plug, Shell Size 2

#### **INSTALLATION**

- See Installation Procedures RPIP-696-01 for basic assembly instructions.
- See Installation Procedures RPIP-696-00 for shield termination.

### **PACKAGING**

- All assemblies are supplied boxed and labelled.

#### NOTES!

1. Assembly is to be permanently marked with Code Identity Number and Part Number. (e.g. 06090 HEXA6-AB-00-02-A9-102)

♠ 2008 Tyco Electronics. All rights reserved.

